

ONLINE CONF Procedure Manual

Basic Function

AGRI SMILE, Inc.
ONLINE CONF Office

1. Basic Function

1. Dashboard

- a. **General Announcement**: Check the announcements from the secretariat.
- b. **Comments&Replies**: Check the comments to your presentation and the replies to your comments.
- c. **Timetable**: Move to the timetable of presentation.
- d. **Favorite Presentation**: View the presentations you saved as bookmark("Favorite").

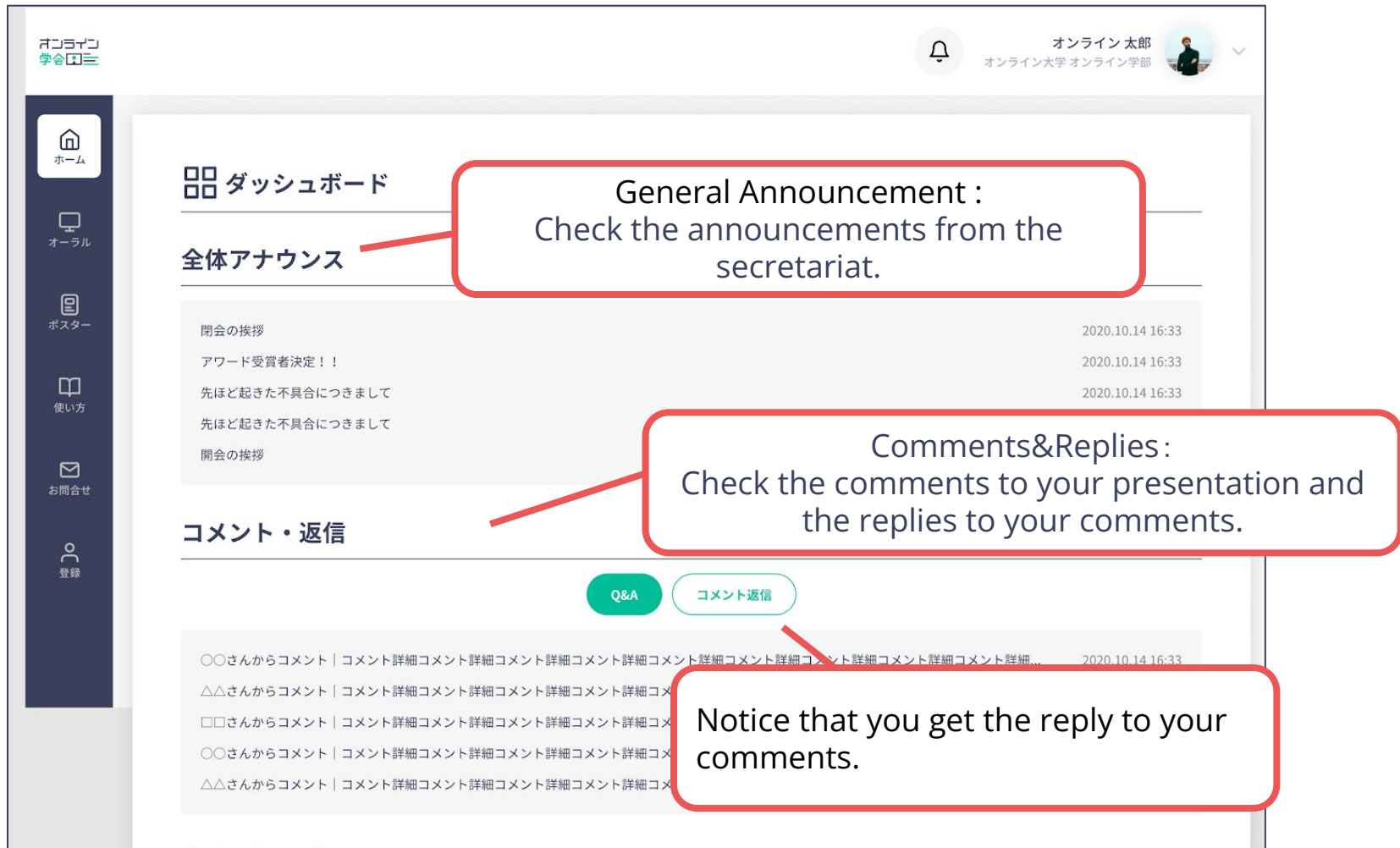
2. Edit Profile

3. Participants List

4. See My Message Board

1. Dashboard

“Dashboard” is the page you can view after you login. You can move to various pages from Dashboard.



1. Dashboard

タイムテーブル

オーラル発表

ポスター発表

Move to the timetable of presentation. You can search the presentations on the timetable.

お気に入り登録した発表



2020.11.14

転写因子T-betによる自己免疫性関節炎発症
制御機構の解析



所属団体
肩書き
アグリス次郎

2020.11.14

転写因子T-betによる自己免疫性関節炎発症
制御機構の解析



所属団体
肩書き
アグリス次郎

2020.11.14

転写因子T-betによる自己免疫性関節炎発症
制御機構の解析



所属団体
肩書き
アグリス次郎



オーラル発表登録

発表タイトル発表タイトル発表タイトル発表タイトル発表タイトル発表タイトル

発表を追加する

View the presentations you saved as bookmark("Favorite"). Click and move to each presentation page.

ポスター発表登録

未登録

発表を追加する

2. Edit Profile

You can check and edit your profile.

ONLINE
CONFERENCE

Dashboard

Timetable

Sponsored online exhibition

Participants

Manual

1 people online

AS Manager

Dashboard

General Announcement

There are no announcements.

Comments & Replies

Replies

Comments To Your Presentation

You will be notified here when your presentations get comments.

Timetable

Oral Presentation >

Poster Presentation >

The presentations you favorite will be displayed here.

Inquiry

There are no inquiries at this time.

2. Edit Profile

You can check and edit your profile.

The screenshot displays the 'ONLINE CONFERENCE' dashboard. On the left is a dark blue sidebar with icons and labels for 'Dashboard', 'Timetable', 'Sponsored online exhibition', 'Participants', and 'Manual'. The top right corner shows '1 people online' and a language dropdown menu currently set to '日本語'. The main content area is titled 'Dashboard' and contains several sections: 'General Announcement' (stating 'There are no announcements.'), 'Comments & Replies' (with buttons for 'Replies' and 'Comments To Your Presentation', and a notification message), 'Timetable' (with buttons for 'Oral Presentation >' and 'Poster Presentation >', and a message about favorite presentations), and 'Inquiry' (stating 'There are no inquiries at this time.').

ONLINE CONFERENCE

• 1 people online

日本語

- Edit Profile
- Issue Certificates
- See My Message Board
- Managers' Dashboard
- Sign Out

Dashboard

General Announcement

There are no announcements.

Comments & Replies

Replies Comments To Your Presentation

You will be notified here when your presentations get comments.

Timetable

Oral Presentation > Poster Presentation >

The presentations you favorite will be displayed here.

Inquiry

There are no inquiries at this time.

2. Edit Profile

You can check and edit your profile.

The screenshot displays the CiRA 2022 International Symposium website. The header includes the CiRA 2022 logo, the event title "CiRA 2022 International Symposium", the subtitle "Advancing iPS Cell Research Through Collaboration", the online status "1 people online", and management links. A dark sidebar on the left contains navigation icons for Dashboard, Timetable, Sponsored online exhibition, Participants, and Manual. The main content area features a "Mypage" section with a "Public Profile" subsection. An "EDIT" button with a pencil icon is located to the right of the profile section. A red arrow points from a callout box to this button. The callout box contains the text "Click 'EDIT' and edit your profile." Below the profile section, a "Basic" subsection is visible, and a "Name" field with a management link is at the bottom.

CiRA 2022
Advancing iPS Cell Research Through Collaboration

CiRA 2022 International Symposium
Advancing iPS Cell Research Through Collaboration

1 people online 管理 管理

Dashboard

Timetable

Sponsored online exhibition

Participants

Manual

Mypage

Public Profile

EDIT

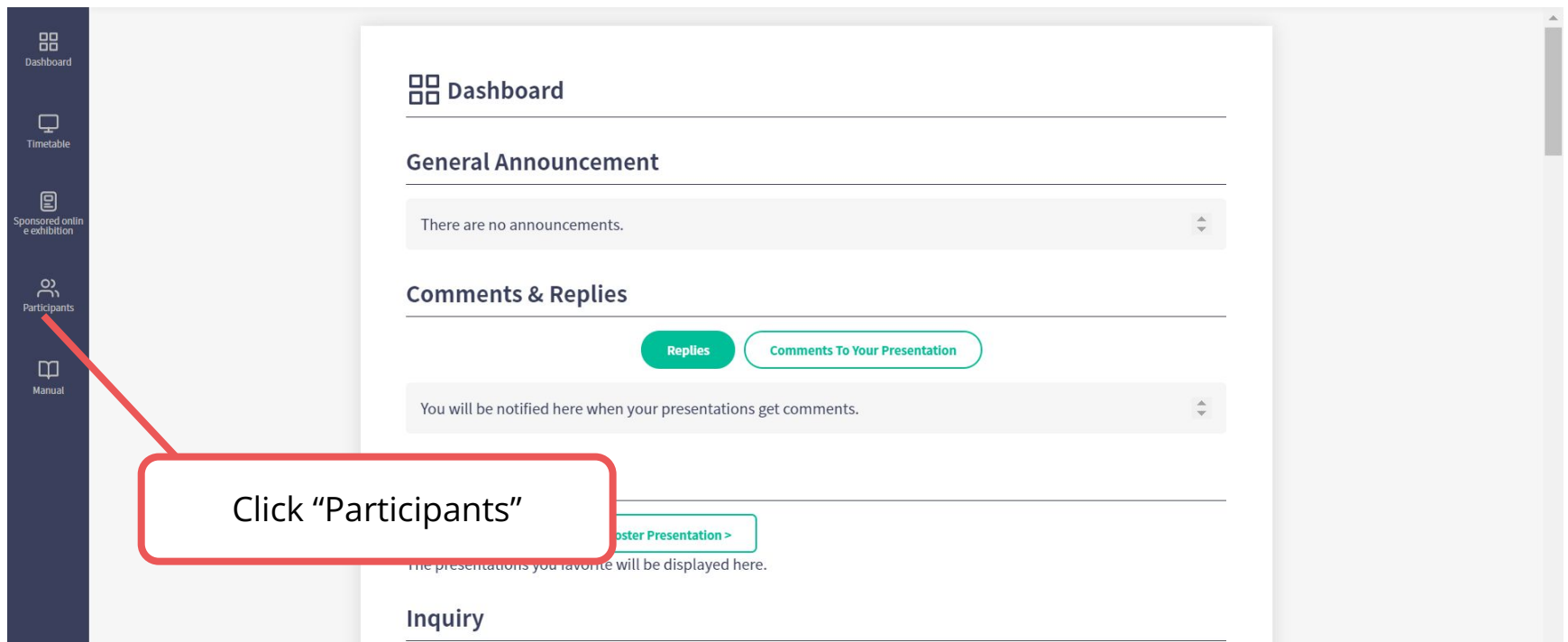
Basic

Name
管理 管理

Click "EDIT" and edit your profile.

3. Participants List

You can see the profile of participants and send messages to them.



3. Participants List

You can see the profile of participants and send messages to them.

Switch
Presenter/Participants(Audience)

See his/her presentations

Search the participants






User List

Reset Search Condition

Search Users

Presenter

Participant

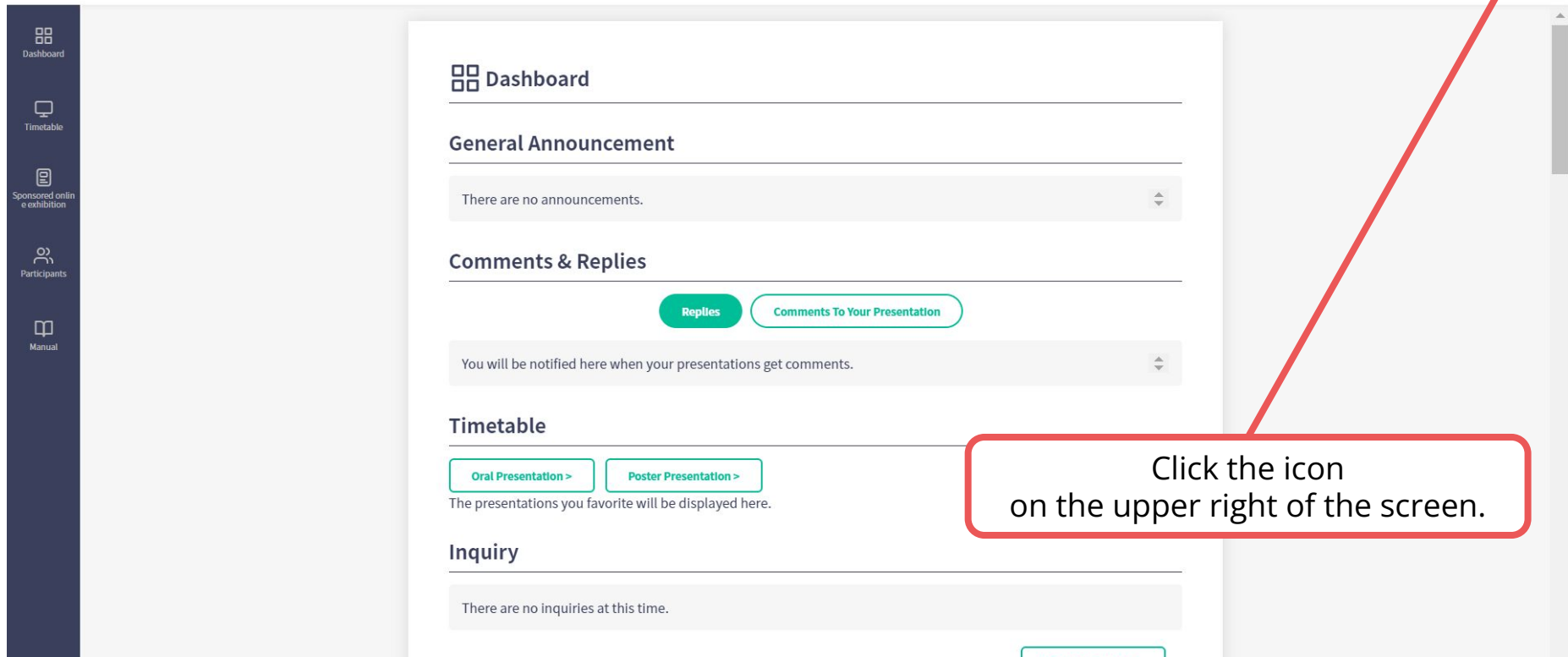
Name	Affiliation	Dept./Lab.	Position	Interested In	Presentations
 参加者 太郎	管理				Presentations Send Message
 発表者50 太郎	管理				Presentations Send Message
 発表者49 太郎	管理				Presentations Send Message
 発表者48 太郎	管理				Presentations Send Message
 発表者47 太郎	管理				Presentations Send Message

You can post the message to
his/her message board.

(Your message will be
published to those who come
to the same message board.)

4. See My Message Board

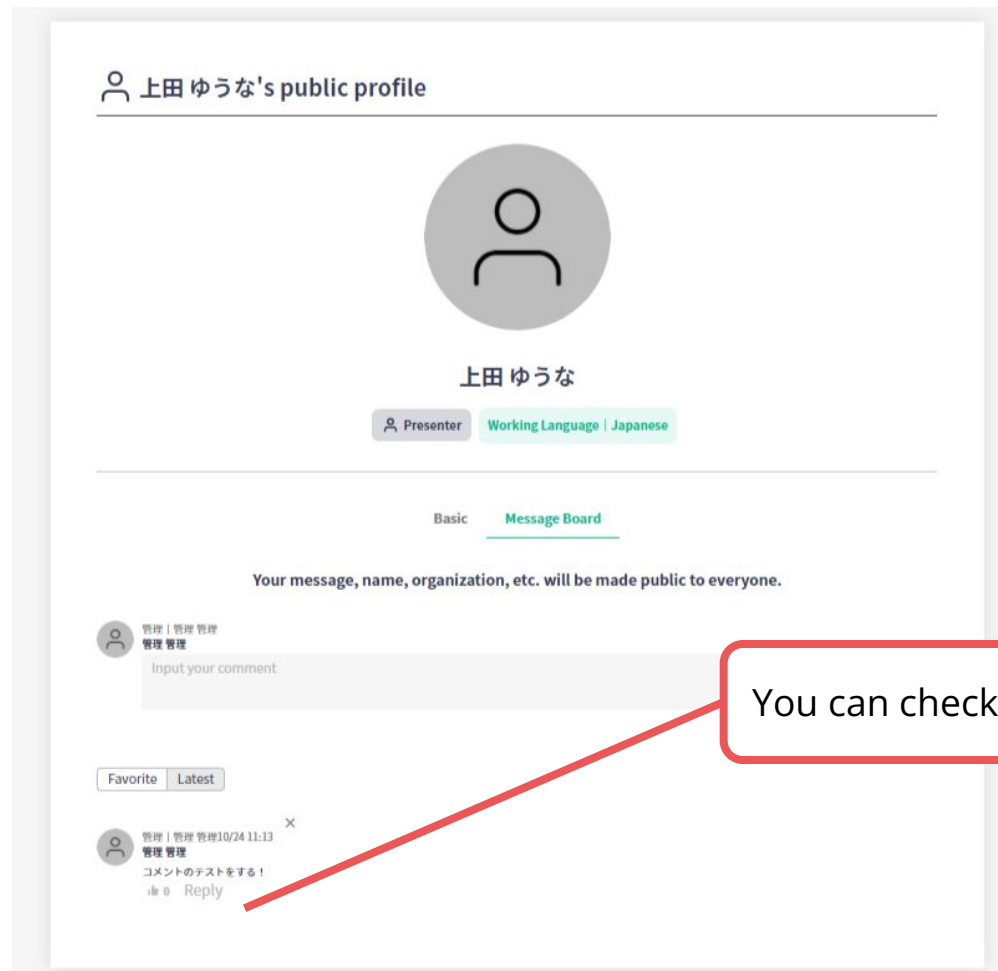
You can check the message to you from the other participants
✂When you get the message, the same contents will be notified by Email.



4. See My Message Board

You can check the message to you from the other participants

※When you get the message, the same contents will be notified by Email.



You can check the message to you.